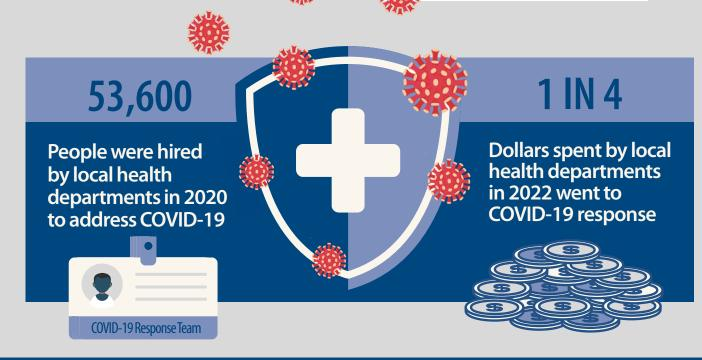
America's Local Public Health Landscape during the COVID-19 Era

PROTECTING PATIENTS AND COMMUNITIES IN A GLOBAL PANDEMIC



HEALTH DEPARTMENT CAPACITY REQUIRED TO ADDRESS COVID-19 WAS SUBSTANTIAL



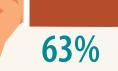
1 IN 10

Local health departments reported resignations, reassignments, or firings due to political pressure

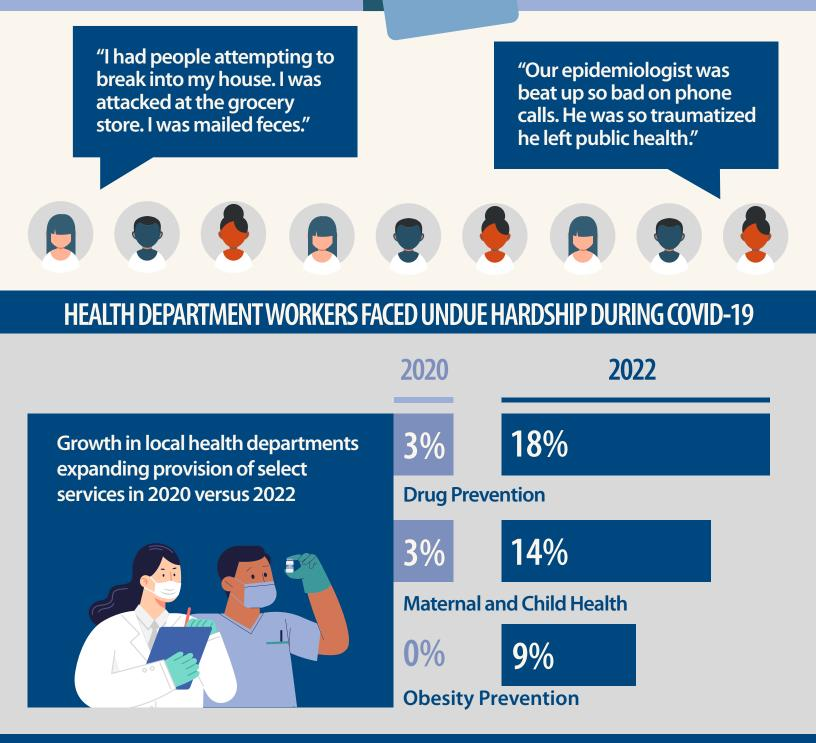




Of local health departments were targets of harassment due to COV ID-19 since March 2020



Of local health departments that reported harassment received no protections in 2022



HEALTH DEPARTMENT SERVICES ARE REBOUNDING TO PRE-COVID-19 LEVELS

ABOUT THE DATA IN THIS INFOGRAPHIC

This infographic is a snapshot of the 2022 National Profile of Local Health Department (Profile) study administered by the National Association of County and City Health Officials (NACCHO). Profile is conducted every three years to develop a comprehensive description of the local health department (LHD) landscape. The 2022 survey was distributed in May 2022 to 2,513 LHDs; a total of 942 responded (37% response rate).

This infographic also features data from NACCHO's 2020 Forces of Change (FOC) survey, which aimed to assess changes in LHD capacity driven by COVID-19. The 2020 survey was distributed in October 2020 to 2,392 LHDs; a total of 583 responded (24% response rate).



NACCHO.ORG/PROFILE #NACCHOPROFILESTUDY

